

A POWERFUL TOOL FOR RESEARCH

# **Registry Data**

Wilms tumor

Aniridia

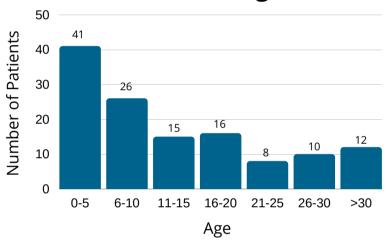
Genitourinary abnormalities

Range of developmental delays

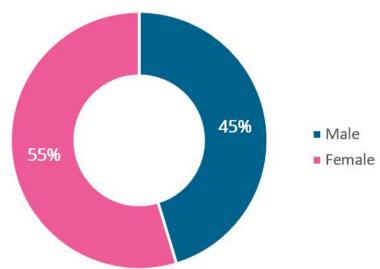
### **Patient Country**

Country	Number	Percentage
Argentina	2	2%
Australia	3	2%
Belgium	1	1%
Brazil	1	1%
Canada	4	3%
Ethiopia	1	1%
Germany	4	3%
Ireland	2	2%
Italy	4	3%
Japan	3	2%
Mexico	3	2%
Netherlands	4	3%
New Zealand	1	1%
Norway	1	1%
Peru	1	1%
Slovenia	1	1%
Spain	1	1%
Switzerland	1	1%
Turkey	1	1%
UAE	1	1%
UK	18	14%
USA	70	55%
Total	128	100%

### **Patient Age**



#### **Patient Sex**



This information is for educational purposes only and should not be interpreted for research or to inform changes in clinical practice

Compiled September 2020

"We hold the keys to help people like doctors, pharmacists, and geneticists unlock and discover the best treatments and guidelines for our children."

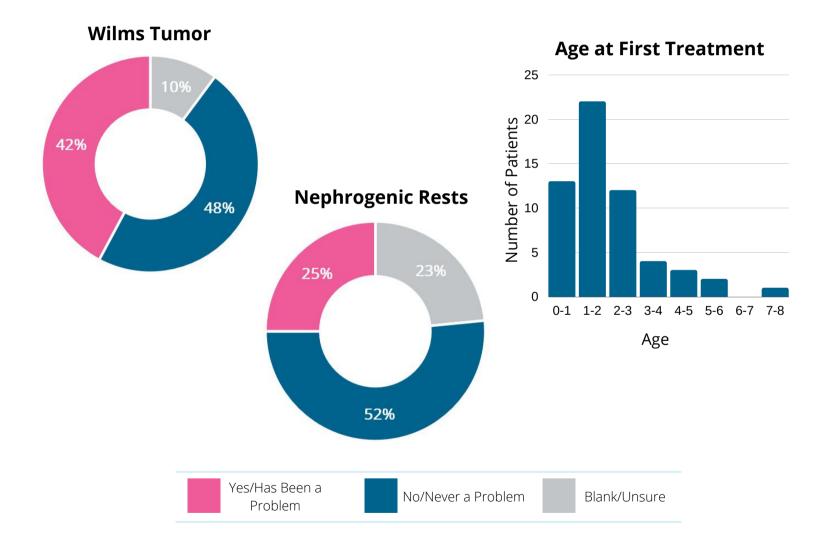
- Cathryne Cansler, Mom to Wesley (WAGR)



A POWERFUL TOOL FOR RESEARCH

# **Registry Data**

Wilms tumor A G R



This information is for educational purposes only and should not be interpreted for research or to inform changes in clinical practice

**Compiled September 2020** 

"The information you provide could help scientists and physicians discover new ways of improving the health and quality of life of children and adults with WAGR syndrome."

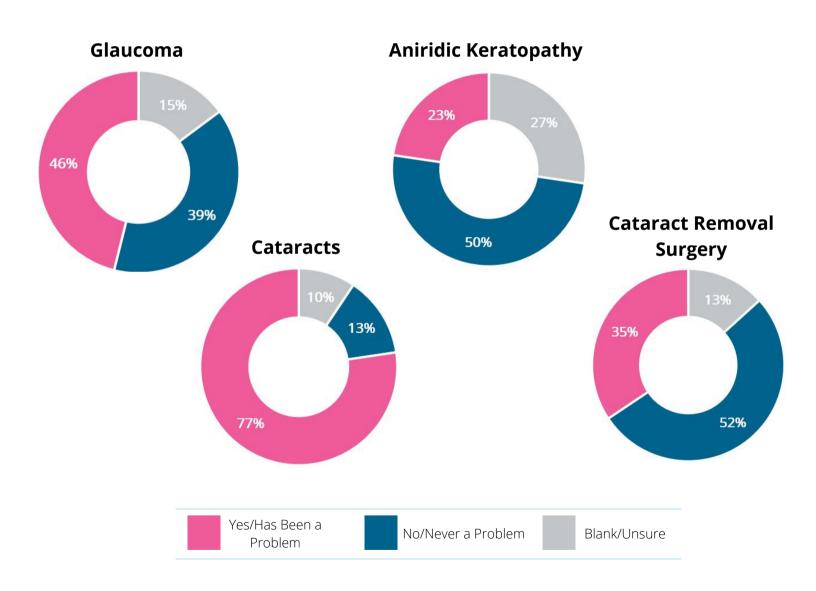
- Joan Han, MD



A POWERFUL TOOL FOR RESEARCH

### **Registry Data**





This information is for educational purposes only and should not be interpreted for research or to inform changes in clinical practice

Compiled September 2020

"If by filling out the registry, we can help another parent not have to have that 'What do I do?', 'Where do I go?', 'What is this?' moment, it's so worth it."

- Taylor Rogers, Mom to Rubye (WAGR)



A POWERFUL TOOL FOR RESEARCH

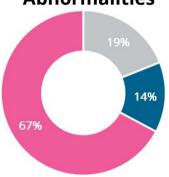
# **Registry Data**

W A

Genitourinary abnormalities

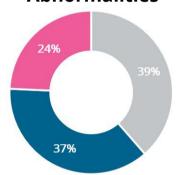


# Male Genital Abnormalities



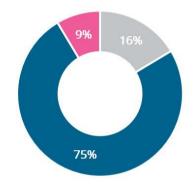
Includes hypospadias, micropenis, and cryptorchidism (undescended testicle)

# Female Genital Abnormalities



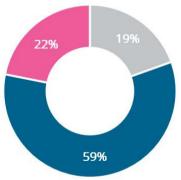
Includes bicornuate/septate/small uterus, double vagina, and streak ovaries

### **Ambiguous Genitalia**



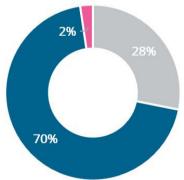
External genitals at birth not clearly male or female

### **Kidney Conditions**



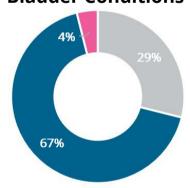
Includes cystic/duplicate/horseshoe/ malformed/missing kidney, dilated renal pelvis, and kidney reflux

#### **Urethral Conditions**

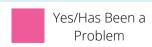


Includes posterior urethral valves and urethral duplication

### **Bladder Conditions**



Includes bladder diverticulum, bladder extrophy, and small/large bladder







Blank/Unsure

This information is for educational purposes only and should not be interpreted for research or to inform changes in clinical practice

**Compiled September 2020** 



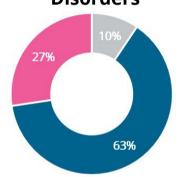
A POWERFUL TOOL FOR RESEARCH

# **Registry Data**

W A G

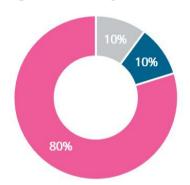
Range of developmental delays

# Sensory Integration Disorders



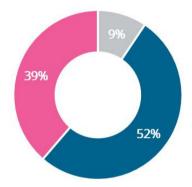
Includes sensory processing and sensory modulation deficit

### **Cognitive Impairments**



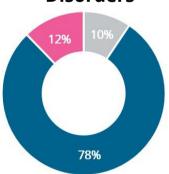
Includes global developmental delay and cognitive impairment

#### **Learning Disabilities**



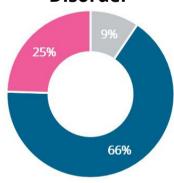
Includes learning disability in math/reading, nonverbal learning disability/Asperger's syndrome

### Visual Processing Disorders

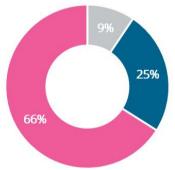


Includes visual-perceptual disorder, and visual motor deficit

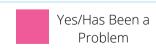
### Auditory Processing Disorder



**Language Delays** 



Includes language delay, speech delay, and mutism







This information is for educational purposes only and should not be interpreted for research or to inform changes in clinical practice. Percentages exclude participants under age 3

**Compiled September 2020** 

"It's so exciting to know there are researchers that are interested in WAGR Syndrome that want to use the information that we put in the registry. It could make a huge amount of difference."

- Nicola Davies, Mom to Emilia (WAGR)



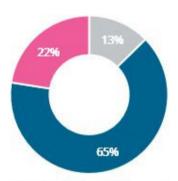
A POWERFUL TOOL FOR RESEARCH

# **Registry Data**

**WAG** 

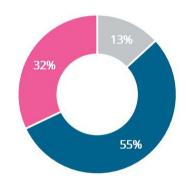
Range of developmental delays

#### **ADD or ADHD**



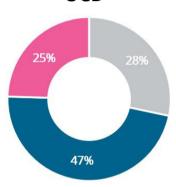
Attention Deficit Disorder (ADD)
Attention Deficit Hyperactivity Disorder (ADHD)

#### **Autism or PDD**



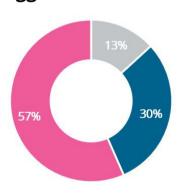
Autism Spectrum Disorder (ASD) Pervasive Development Disorder (PDD)

#### OCD



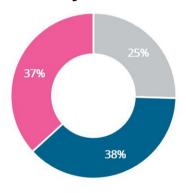
Obsessive Compulsive Disorder (OCD)

### **Aggressive Behavior**



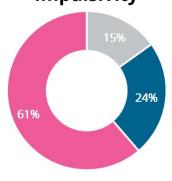
Yes/Has Been a Problem

### **Anxiety Disorder**



No/Never a Problem

### Hyperactivity or Impulsivity



Blank/Unsure

This information is for educational purposes only and should not be interpreted for research or to inform changes in clinical practice. Percentages exclude participants under age 3

Compiled September 2020

"The more patients in the registry, the more valid our conclusions can be and the more apt we are to make observations and discoveries that could lead to new treatments."

- Andrew Murphy, MD